

SINGLE BUILT-IN AND DROP-IN RECTANGULAR HEATED WELLS
Models HWBL-FUL, -FULD, HWB-FUL, -FULD, -FULDA HWBH-FUL, -FULD HWBL-43, -43D, -43DA HWB-43, -43D, -43DA HWBL-43, -43D HWBH-43, -43D HWBH-43, -43D

Hatco Built-In Rectangular Heated Wells provide flexibility and quality, with many options to choose from. These units hold steam table food hot and fresh with thermostats that read the actual temperatures and add heat only when needed.

FLEXIBILITY

UL approved Built-In Rectangular Heated Wells are available in two sizes: full-size, and insulated and uninsulated rectangular 4/3 size. Choose a model with or without a drain, in low, standard, or high watt, and with or without a cord and plug (HWB-43 Series has no cord and plug). The standard compact controls, or optional recessed controls can be conveniently placed where needed. The HWB Full-Size Rectangular series are available in a standard front or an optional right or left auto-fill location.

QUALITY

The following features assure the finest performance for years to come:

- Superior thermostat controls that read the actual temperature of the well and add heat only if needed.
- Controls feature a separate lighted ON/OFF rocker switch and temperature dial, allowing preset temperatures to be maintained.
- 50% larger drain with flat screen simplifies cleaning and holds pans level.
- Easy service access to heating elements and thermostats.
- Mounting kits for combustible countertops available.
- EZ locking hardware for quick installation.
- Thicker stainless steel construction and solid brazed joints for durability.
- An optional WM or ITC Control Assembly is also available that will replace most existing controls on a customer's Drop-In Heated Well Unit.

ONE YEAR ON-SITE PARTS AND LABOR WARRANTY PLUS ONE ADDITIONAL YEAR PARTS ONLY WARRANTY ON THE METAL

SHEATHED HEATING ELEMENT.



Ordering Instructions

Please specify the following with each order:

1. Desired Voltage: 120, 208, or 240V (export voltage available)

2. Base Size of Heated Well:

Rectangular:

A. Full (12" x 20" (305 x 508 mm)) B. 4/3 (12" x 27" (305 x 686 mm))

- 4. Drain (with or without)
- 5. Auto-fill (with or without)

Location:

A. Front (Standard)

- B. Left
- C. Right

6. Mounting Style:

A. Top Mounted

B. Bottom Mounted (rectangular full size units only)

7. Wattage:

- A. High Watt
- B. Standard Watt
- C. Low Watt (120V only)

8. Agency:

- A. UL and CUL
- B. UL-EPH (sanitary listing)
- C. CE Mark available on standard and high watt units

Model HWB-FULD with accessory food pan



Model HWB-43D with accessory food pans (single unit holding 4 third-size pans)





Quick access heating element and thermostat, for easy

Built-in and Drop-in Heated Wells Countertop Cutout Dimensions

Model Series	Minimum Width	Maximum Width	Minimum Depth	Maximum Depth	Below Counter
HWB-FUL	12.63" (321 mm)	12.94" (328 mm)	20.63" (524 mm)	20.94" (532 mm)	8.57" (218 mm)
HWB-FUL*	14" (356 mm)	14.25" (362 mm)	22" (559 mm)	22.25" (565 mm)	8.57" (218 mm)
HWB-, HWBI-43	12.69" (322 mm)	12.94" (329 mm)	27.69" (703 mm)	28" (711 mm)	8.56" (217 mm)
HWB-, HWBI-43°	14" (356 mm)	14.25" (362 mm)	29" (737 mm)	29.25" (743 mm)	8.56" (217 mm)

[·] Indicates cutout dimensions for a combustible countertop surface.



Standard thermostatic control with



Optional larger recessed thermostatic



Optional WM Control Assembly that will replace most existing controls (not for auto-fill)



(not for auto-fill, low watt configurations or units without a



Standard Control

Control Cutout Dimensions

- A. Standard Compact Control Panel Cutout: 3.25"W (83 mm) x 3.75"H (95 mm)
- B. Optional Recessed Control Panel Cutout: 5.88"W (149 mm) x 6.38"H (162 mm)
- C. Optional WM Control Assembly Panel Cutout: 4.78"W (121 mm) x 5"H (127 mm)
- D. Optional ITC Control Assembly Panel Cutout: 5.875"W (149 mm) x 6.81"H (173 mm)

Control Cutout Dimensions for HWB-43DA, HWB-FULDA

A. Standard Control Panel Cutout: 10.13"W (257 mm) x 4.75"H (121 mm)







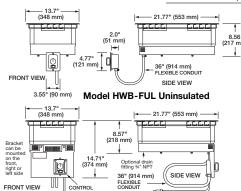
HATCO CORPORATION P.O. Box 340500 Milwaukee, WI 53234-0500 U.S.A. (800) 558-0607 • (414) 671-6350 • Fax (800) 543-7521 • Int'l. Fax (414) 671-3976 www.hatcocorp.com • E-mail: equipsales@hatcocorp.com

Form No. HWB-RECT Spec Sheet



SINGLE BUILT-IN AND DROP-IN RECTANGULAR HEATED WELLS

Models HWBL-FUL, -FULD HWB-FUL, -FULD HWBH-FUL, -FULD HWBL-43, -43D, -43DA HWB-43, -43D, -43DA HWBH-43, -43D HWBH-43, -43D HWBH-43, -43D



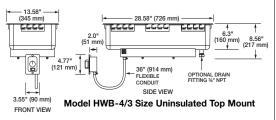
Model HWB-FUL with Cord Uninsulated Top Mount (Insulated-HWBI-FUL with Cord under options)

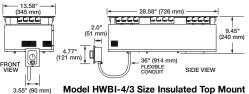
CONTROL 7.73" (196 m^p +6.33"+ (161 mm) 3.63" (92 mm) Optional Recessed Control Assembly



Auto-fill Control Assembly for HWB-FULDA







SPECIFICATIONS

Full Size Rectangular Models - Low Watt

Model*	Volts	Watts	Amps	Shipping Weight		
HWBL-FUL HWBL-FULD HWBL-FULDA	120	750	6.3	22 lbs. (10 kg) 24 lbs. (11 kg) 27 lbs. (12 kg)		
= " O'						

Full-Size Rectangular Models – Standard Watt

Model*	Volts	Watts	Amps	Shipping Weight		
HWB-FUL HWB-FULD	120 208 240	1200	10.0 5.8 5.0	21 lbs. (10 kg) 24 lbs. (11 kg)		
HWB-FULDA	120 208 240	1215	10.1 5.8 5.1	27 lbs. (12 kg)		

Full-Size Rectangular Models - High Watt

Model*	Volts	Watts	Amps	Shipping Weight
HWBH-FUL HWBH-FULD	120 208 240	1650	13.8 7.9 6.9	21 lbs. (10 kg) 24 lbs. (11 kg)
HWBH-FULDA	120 208 240	1665	13.9 8.0 6.9	27 lbs. (12 kg)

4/3 Size Rectangular Models - Low Watt

Model*	Volts	Watts	Amps	Shipping Weight
HWBL-43 HWBL-43D HWBL-43DA	120	750	6.3	30 lbs. (14 kg) 33 lbs. (15 kg) 36 lbs. (16 kg)
HWBLI-43 HWBLI-43D	120	750	6.3	38 lbs. (17 kg) 41 lbs. (19 kg)

4/3 Size Rectangular Models - Standard Watt

Model*	Volts	Watts	Amps	Shipping Weight
HWB-43 HWB-43D HWB-43DA	120 208 240	1200	10.0 5.8 5.0	30 lbs. (14 kg) 33 lbs. (15 kg) 36 lbs. (16 kg)
HWBI-43 HWBI-43D	120 208 240	1200	10.0 5.8 5.0	38 lbs. (17 kg) 41 lbs. (19 kg)

^{* &}quot;D" added to model number indicates unit with 3/4" NPT drain.

4/3 Size Rectangular Models - High Watt

Model*	Volts	Watts	Amps	Shipping Weight
HWBH-43 HWBH-43D HWBH-43DA	120 208 240	1650	13.8 7.9 6.9	30 lbs. (14 kg) 33 lbs. (15 kg) 36 lbs. (16 kg)
HWBHI-43 HWBHI-43D	120 208 240	1650	13.8 7.9 6.9	38 lbs. (17 kg) 41 lbs. (19 kg)

DIMENSIONS

HWB-FUL Series: 13.7"W x 21.78"D x 8.57"H (348 x 553 x 217 mm). HWB-43 Series: 13.58"W x 28.58"D x 8.56"H (345 x 726 x 217 mm). HWBI-43 Series: 13.58"W x 28.58"D x 9.45"H (345 x 726 x 240 mm).

Control Panel:

Standard Compact*: 3.55"W x 2.0"D x 4.77"H (90 x 51 x 121 mm) Optional Recessed: 6.33"W x 3.63"D x 7.73" (161 x 92 x 196 mm). Optional WM Control*: 5.88"W x 3.98"D x 6.25"H (149 x 101 x 159 mm). Optional ITC Control: 6.33"W x 4.28"D x 7.73"H (161 x 109 x 196 mm). Auto-fill Control Panel: 10.94"W x 3.95"D x 5.5"H (278 x 100 x 140 mm). HWB-FUL w/cord Standard*: 3.44"W x 1.91"D x 4.63"H (87 x 48 x 117 mm) HWB-43DA Standard: 10.94"W x 3.95"D x 5.5"H (278 x 100 x 140 mm). *Not available in export voltages.

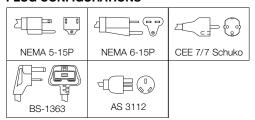
VOLTAGE

120, 208, and 240 volts, single phase. Export voltages available.

CORD LOCATION

HWBL-FUL with cord, -FULD with cord, HWB-FUL with cord, -FULD with cord HWBH-FUL with cord, -FULD with cord: Control side at front right corner.

PLUG CONFIGURATIONS



OPTIONS (NOT FOR RETROFIT)

- ☐ Flush Mount and WM Assembly Control Bezel in Designer Colors: Warm Red, Black, Gray Granite, White Granite, Navy Blue, Hunter Green, Antique Copper (not available for HWB-FUL w/cord, non-standard color non-returnable)
- ☐ Extended High Temp Lead Wire (Lead wire only conduit not included) (Models are shipped with 1' (305 mm) of lead wire - no conduit)
- ☐ Thermostat with 6' (1829 mm) Capillary
- ☐ Larger Recessed Thermostat Control
- ☐ WM Control Assembly (not available for export models)
- ☐ ITC Control Assembly (not available for Auto-fill, Round Wells, low watt configurations or units without a drain)

Built-in Heated Well shall be rated atwatts,volts, and be

☐ HWBI or HWB with cord (120 volts only)

ACCESSORIES

- ☐ Mounting Kit for Combustible Countertops (All Models)
- ☐ 12" (305 mm) and 20" (508 mm) Pan Support Bars ☐ Stainless Steel Food Pans
- ☐ Adapters to Convert Warmers to Hold 4 Quart (4 Liter), 7 Quart (7 Liter) or 11 Quart (10 Liter) Inserts, 11 Quart (10 Liter) Insert for Model HWB-43 Series only
- 3/4 NPT Ball or Gate Valve for Unit with Drains
- ☐ Left or Right Water Fill Hole (Front is standard, 43DA models only)

PRODUCT SPECS **Built-in Heated Well**

The Built-in and Drop-In Rectangular Heated Well with or without cord and plug (HWB-43 Series has no cord and plug) shall be a Modelas manufactured by the Hatco Corporation, Milwaukee, WI 53234 U.S.A. With 24/7 parts and service assistance (U.S. and Canada only), the

....inches (millimeters) in overall width and beinches (millimeters) in overall depth. It shall consist of stainless and aluminized steel housing with a metal sheathed heating element, EZ locking hardware for installation, and a remote thermostat with lighted power switch. Accessories may include stainless steel mounting kit, adapter bars,

adapter top, and valves.

HATCO CORPORATION P.O. Box 340500 Milwaukee, WI 53234-0500 U.S.A. • (800) 558-0607 • (414) 671-6350 Fax (800) 543-7521 • Int'l. Fax (414) 671-3976 • www.hatcocorp.com • E-mail: equipsales@hatcocorp.com

[&]quot;A" added to model number indicates autofill. "I" added to model number indicates insulated unit.