

The No.1 solution to wobbly & misaligned tables





The No.1 Solution to Wobbly Tables

The Comparison? There isn't any.

FLAT®

- Instant stabilisation (SMART SYSTEM)
- Unique capability of levelling and alignment of tabletops
- Worldwide patented technology



FLAT® Technology, a Firm Footing for Nearly Everything

FLAT[®] is a multi award winning levelling and stabilising technology. Delivering functionality and **cost savings** never seen before in the hospitality industry.

FLAT® is **always on**, our table bases remain **stable** no matter where they are placed. **Automatically** they adjust to the surface below then **lock** firmly into position no matter how many times the tables are moved.

FLAT® also delivers a **"World's First"** with its unique ability to allow the user to **align** multiple tabletops together, **eliminating** the troublesome ridge **forever**!


FLAT® technology comprises two elements, the PAD (Patented Actuator Device) and the PUK (Patented Undercarriage Key) for a seamless engineered solution.

Feature	Benefit
INSTANT STABILISATION	Stabilises the table in a fraction of a second, automatically.
LEVELLING & ADJUSTMENT	Unique FLAT® technology means that, for the first time ever, the alignment of the tabletop can be adjusted to suit different surfaces, simply by lifting the table.
FLAT [®] SMART SYSTEM	It's always 'on', constantly aware of the surface below and adapting instantly to changes.
DESIGN INTEGRATION	The table base and technology form a seamless partnership. They have been designed and manufactured for simple integration into table production.
ENGINEERED DURABILITY	FLAT is made with high quality polymers and has undergone extensive R&D and exhaustive testing. The result: an exceptional quality product that you can depend on.
'4 × 4'	Outperforms traditional (usually mechanical) methods of stabilising tables. It's capable of adapting to a far greater variety of surface inconsistencies and delivers superior stability – whatever the terrain.



PAD

AUTO-ADJUST BR22



Ask your dealer about alternative configurations.

 Warning: Exceeding maximum recommended tabletop size and weight will reduce functionality and performance of the technology.



AUTO-ADJUST BX26

720mm/28.35in



* Warning: Exceeding maximum recommended tabletop size and weight will reduce functionality and performance of the technology.

To contact us and view the complete range of FLAT table bases please visit www.FlatTech.com or email, Info@FlatTech.com

configurations.



AUTO-ADJUST CX26



* Warning: Exceeding maximum recommended tabletop size and weight will reduce functionality and performance of the technology.



PAD

AUTO-ADJUST DS22



Max Tabletop Weight*

Max Tabletop Size*

Ask your dealer about alternative configurations.

 Warning: Exceeding maximum recommended tabletop size and weight will reduce functionality and performance of the technology.

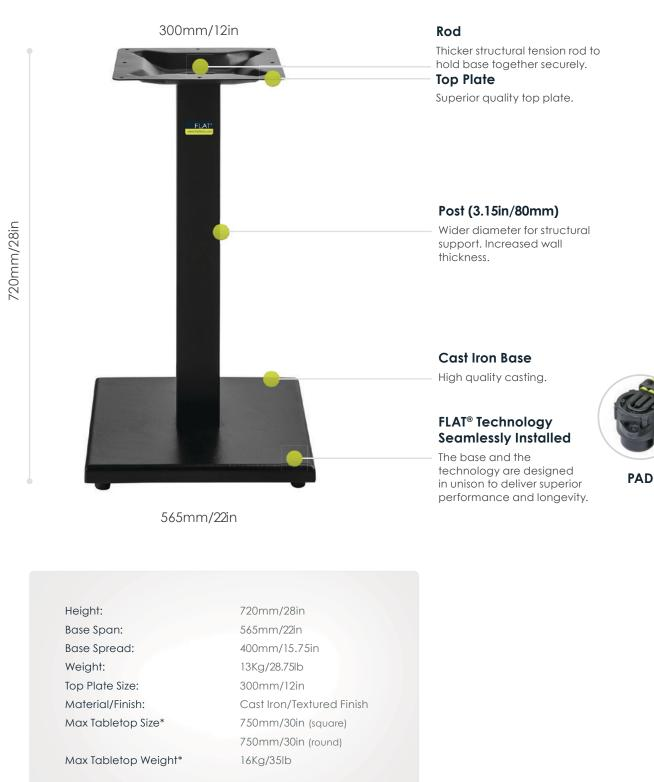
To contact us and view the complete range of FLAT table bases please visit www.FlatTech.com or email, Info@FlatTech.com

750mm/30in (square) 750mm/30in (round)

16Kg/35lb



AUTO-ADJUST GS22



Ask your dealer about alternative configurations.

* Warning: Exceeding maximum recommended tabletop size and weight will reduce functionality and performance of the technology.







AUTO-ADJUST KX22

720mm/28.35in




* Warning: Exceeding maximum recommended tabletop size and weight will reduce functionality and performance of the technology.



AUTO-ADJUST KX2230





560mm x 760mm - 22in x 30in

Height: Base Span: Base Spread: Weight: Top Plate Size: Material/Finish: Max Tabletop Size* Max Tabletop Weight*

Bar Height Height:

Weight:

Max Tabletop Size*:

720mm/28.35in 560mm x 750mm - 22in x 30in 505mm/20in 11.5Kg/25lb 330mm/13in Cast Iron/Textured Finish 750mm x 900mm - 30in x 36in 16Kg/35lb

1035mm/40.75in 12.5Kg/27.5lb 14Kg/31lb (w/footring) 600mm x 900mm 24in x 36in



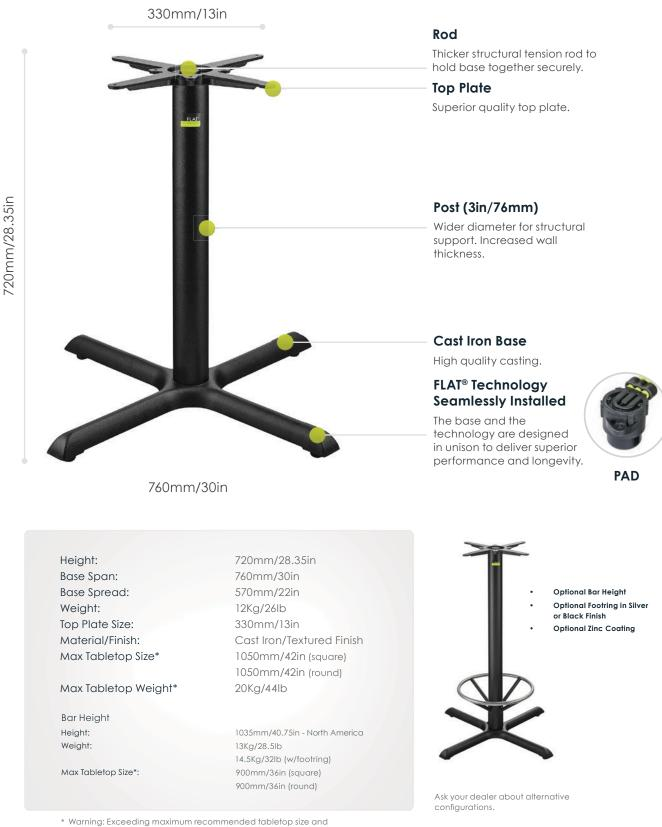
PAD

Ask your dealer about alternative configurations.

* Warning: Exceeding maximum recommended tabletop size and weight will reduce functionality and performance of the technology.



AUTO-ADJUST KX30

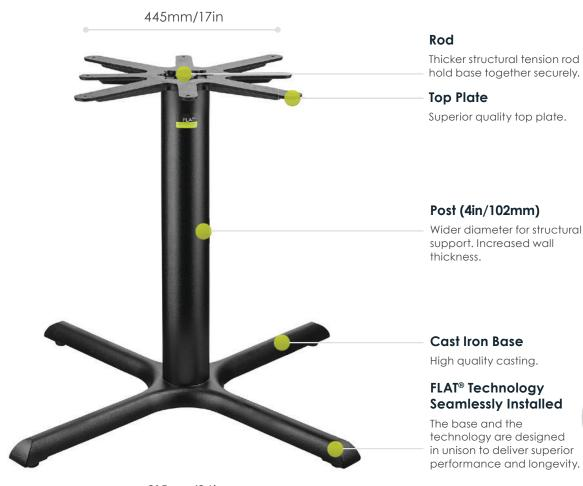


 Warning: Exceeding maximum recommended tabletop size and weight will reduce functionality and performance of the technology.



to

AUTO-ADJUST KX36



915mm/36in

Height:	720mm/28.35in	
Base Span:	915mm/36in	
Base Spread:	680mm/27in	-
Weight:	20.5Kg/45lb	• Op
Top Plate Size:	445mm/17in	• Op
Material/Finish:	Cast Iron/Textured Finish	
Max Tabletop Size*	1200mm/47in (square)	
	1500mm/60in (round)	
Max Tabletop Weight*	25Kg/55lb	
Bar Height		
Height:	1035mm/40.75in	
Weight (per individual base):	21.5Kg/47.5lb	
Max Tabletop Size*:	1000mm/40in (square) 1200mm/47in (round)	
		Ask your dealer about alternative

PAD • Optional Zinc Coating • Optional Bar Height

configurations.

 Warning: Exceeding maximum recommended tabletop size and weight will reduce functionality and performance of the technology.



AUTO-ADJUST PT23



720mm/28.35in

Top Plate Superior quality top plate.

Post (1in/21mm - 2.55in/65mm)

Decorative, solid, cast iron post.

Cast Iron Base

High quality, decorative casting.

FLAT[®] Technology Seamlessly Installed

The base and the technology are designed in unison to deliver superior performance and longevity.



PAD



Height:	720mm/28.35in
Base Span:	574mm/22.6in
Base Spread:	165mm/6.5in
Weight:	24.6Kg/54lb (25.4Kg/56.1lb with connection bar)
Top Plate Size:	290mm/11.4in
Material/Finish:	Cast Iron/Textured Finish
Max Tabletop Size (without connection bar)*	900mm x 2100mm / 36in x 84in (rectangular)
Max Tabletop Size (with connection bar)*	900mm x 1400mm / 36in x 55in (rectangular)
Max Tabletop Weight*	17Kg/37.5lb
Bar Height	
Height:	1035mm/40.75in
Weight:	28.6Kg/63.1lb (29.4Kg/64.9lb with connection bar)
Max Tabletop Size (without Connection bar)*:	750mm x 1800mm - 30in x 70in (rectangular)
Max Tabletop Size (with connection bar)*:	750mm x 1200mm / 30in x 47in (rectangular)
* Monthe and Even and the surger	wing up to company and a tableton size and

* Warning: Exceeding maximum recommended tabletop size and

weight will reduce functionality and performance of the technology.

Optional, Additional Connection Bar for Dining and Bar Height Models Available ______1049mm/41.3in





PAD

AUTO-ADJUST PX23



Height:	720mm/28.35in	
Base Span:	574mm/22.6in	
Base Spread:	432mm/17.0in	
Weight:	17.0Kg/37.5lb	Optional Zinc Coating
Top Plate Size:	290mm/11.4in	Optional Bar Height
Material/Finish:	Cast Iron/Textured Finish	
Max Tabletop Size*	750mm/30in (square)	1
	900mm/36in (round)	ľ
Max Tabletop Weight*	20Kg/44lb	
Bar Height		
Height:	1035mm/40.75in	
Weight:	18.9Kg/41.75lb	
Max Tabletop Size*:	600mm/24in (square) 650mm/26in (round)	Ask your dealer about alternative configurations.

* Warning: Exceeding maximum recommended tabletop size and weight will reduce functionality and performance of the technology.



AUTO-ADJUST ST22 (EP)

Height:

Base Span:

Base Spread: Weight:

Top Plate Size:

Material/Finish:

Max Tabletop Size*

Max Tabletop Weight*



Top Plate

Superior quality top plate.

Rod Thicker structural tension rod to hold base together securely.

Post (2.56in/65mm)

Wider diameter for structural support. Increased wall thickness.

Aluminium Base

High quality casting protected with our specially formulated **EP (E**xtra **P**rotection) coating to protect against extreme weathering.

FLAT[®] Technology Seamlessly Installed



The base and the technology are designed in unison to deliver superior performance and longevity.

PAD

	863mm/3	34in	
	829mm/3	2.65in	

Available in Grey (EP), Black or Polished finish



* Warning: Exceeding maximum recommended tabletop size and weight will reduce functionality and performance of the technology.

720mm/28.35in

560mm/22in 105mm/4.2in

6.4Kg/14.2lb

345mm/14in

17Kg/37.5lb

Aluminium/EP Grey or

(8.6Kg/19lb inc optional weights)

Black powder coat or Polished

900mm x 1400mm / 36in x 55in (rectangular)

Ask your dealer about alternative configurations.



AUTO-ADJUST ST22 Flip Top (EP)



Height: Base Span: Base Spread: Weight:

Top Plate Size: Material/Finish:

Max Tabletop Size*

Max Tabletop Weight*

560mm/22in 105mm/4.2in 7.4Kg/16.4lb (9.6Kg/21lb inc optional weights) 345mm/14in Aluminium/EP Grey or Black powder coat or Polished 800mm x 1200mm / 32in x 47in (rectangular) 14Kg/31lb

* Warning: Exceeding maximum recommended tabletop size and weight will reduce functionality and performance of the technology.

720mm/28.35in

Flip Top Plate

Superior quality top plate. Allows stacking of multiple tables for efficient storage

Rod

Thicker structural tension rod to hold base together securely.

Post (2.56in/65mm)

Wider diameter for structural support. Increased wall thickness.

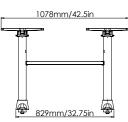
Aluminium Base

High quality casting protected with our specially formulated **EP** (Extra Protection) coating to protect against extreme weathering. Our **stackable** design provides an efficient storage solution

FLAT[®] Technology Seamlessly Installed

The base and the technology are designed in unison to deliver superior performance and longevity.

PAD



Our stackable design provides an efficient storage solution



Available in Grey (EP), Black or Polished finish





AUTO-ADJUST SX26 (EP)



670mm/26in

Height:	720mm/28.35in
Base Span:	670mm/26in
Base Spread:	476mm / 18.75in
Weight:	5.2Kg/11.5lb (6.3Kg/14lb inc optional weight)
Top Plate Size:	375mm/15in
Material/Finish:	Aluminium/EP Grey or Black powder coat or Polished
Max Tabletop Size*	800mm/32in (square)
	800mm/32in (round)
Max Tabletop Weight*	10Kg/22lb
Bar Height	
Height:	1035mm/40.75in
Weight:	7.6Kg/16.8lb
	9.2Kg/20.25lb (inc weight)
Max Tabletop Size*:	650mm/26in (square) 750mm/30in (round)

Rod

Thicker structural tension rod to hold base together securely.

Flip Top Plate

Superior quality top plate.

Post (2.56in/65mm)

Wider diameter for structural support. Increased wall thickness.

Aluminium Base

High quality casting protected with our specially formulated **EP** (Extra Protection) coating to protect against extreme weathering. Our **stackable** design provides an efficient storage solution

FLAT[®] Technology Seamlessly Installed

The base and the technology are designed in unison to deliver superior performance and longevity.

PAD

 Our stackable design provides an efficient storage solution

• Optional Bar Height

Available in Grey (EP), Black or Polished finish



Ask your dealer about alternative configurations.

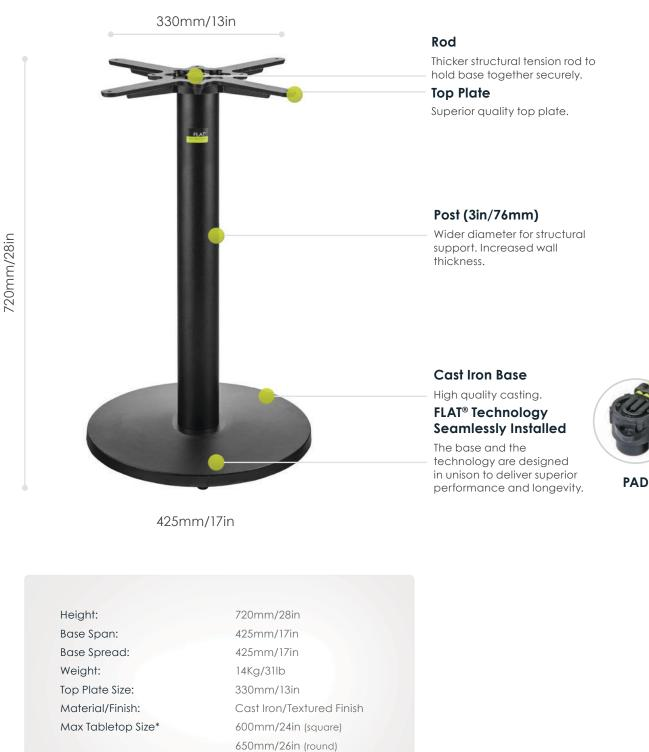
* Warning: Exceeding maximum recommended tabletop size and weight will reduce functionality and performance of the technology.

8Kg/17.5lb

Max Tabletop Weight*:



AUTO-ADJUST UR17



Ask your dealer about alternative configurations.

* Warning: Exceeding maximum recommended tabletop size and weight will reduce functionality and performance of the technology.

18Kg/40lb

Max Tabletop Weight*



AUTO-ADJUST UR22

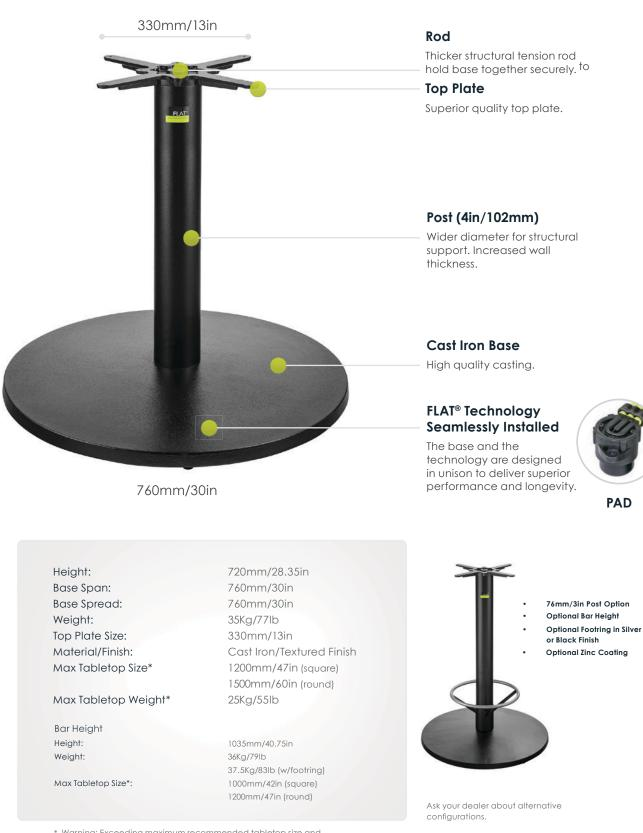


* Warning: Exceeding maximum recommended tabletop size and weight will reduce functionality and performance of the technology.



AUTO-ADJUST UR30

720mm/28.35in



* Warning: Exceeding maximum recommended tabletop size and weight will reduce functionality and performance of the technology.



What our users say:

Ross Annas – Bondi Trattoria

"It used to really frustrate me to watch my staff set out all the tables in the morning, spending time adjusting them all and then the first customer to come in would move the table slightly and that was it – a wobbly table for the rest of the day. With FLAT® I now take great pleasure from watching my staff place the tables down and simply walk away."

Andy Ruwald – Sejuiced

"I have tried to find so many solutions to eliminate tables wobbling and FLAT[®] is the only true long lasting solution I can rely on."

Joe Perri – Tango Espresso

"You can't put down in words how great it is... it makes us money. It doesn't matter how good your coffee is, if your tables rock, the customers won't come back. Thanks to FLAT[®], at Tango we now spend our time serving customers, making money instead of fixing wobbly tables, thanks FLAT[®] we love you!"

Eric Lee - Cherry Beans

"The base is very stable, I was surprised how well it works, I don't even think about it anymore. Look at my floor, its uneven. FLAT[®] is a miracle, rock solid."



The FLAT® Revolution

Established in 2004, FLAT[®] is simple yet revolutionary technology that instantly levels and stabilises anything from a table to a helicopter, and has applications in industries as diverse as hospitality, defense, furniture, domestic appliances, film & television and construction.

FLAT[®]'s team of Engineers has spent the last 12 years researching and developing FLAT[®] technology to perform well beyond market expectation and deliver a cost effective, durable and truly unique solution.

Various intellectual property rights relating to the FLAT[®] brand, products and technologies have been filed worldwide (see www.FlatTech.com/Patents).

FLAT®

Head Office Unit 35, 28 Barcoo Street, Chatswood, Sydney, N.S.W. 2067, Australia T: +61 (0) 2 9692 0035 e: info@FlatTech.com w: www.FlatTech.com



